

NAME DATE DRAWN NjM 8/5/21 CHECKED ENG APPR.

ALL DIMENSIONS ARE IN INCHES AND ARE NOMINAL. DIMENSIONS ON ACTUAL TRAILER MAY VARY FROM WHAIT IS SHOWN ON PRINT BASED ON ACTUAL FRAMING AND TRAILER STRUCTURE. UNLESS NOTED AS CRITICAL TEMPLATE BGSA8.5x44TTA FLOORPLAN

inTech Trailers

PROPRIETARY AND CONFIDENTIAL

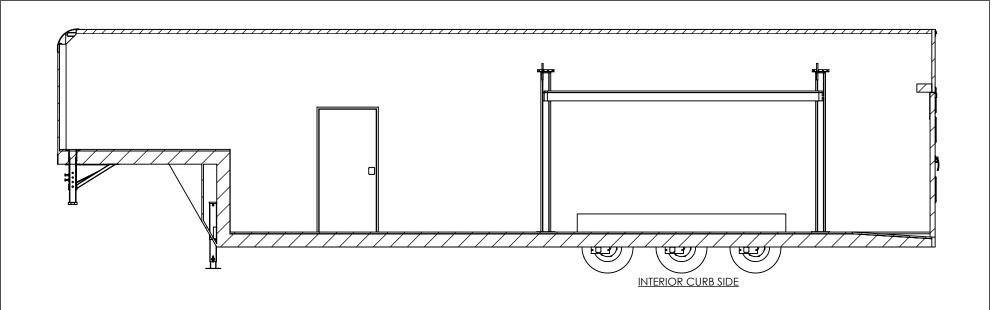
THE INFORMATION CONTAINED IN THIS DRAWING IS THE SOLE PROPERTY OF INTECH TRAILERS. ANY REPRODUCTION IN PART OR AS A WHOLE WITHOUT THE WRITTEN PERMISSION OF INTECH TRAILERS IS PROHIBITED.

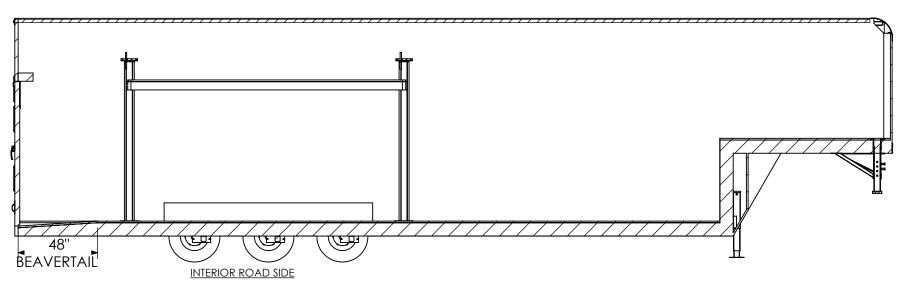
DWG. NO.
BG\$A8.5 TTA Trailer Assembly

SCALE: 1:60

REV.
A

 $GRID = 12" \times 12"$





STANDARD:

- INTERIOR HEIGHT - 120" - ENTRANCE DOOR - 36"

PROPRIETARY AND CONFIDENTIAL

THE INFORMATION CONTAINED IN THIS DRAWING IS THE SOLE PROPERTY OF INTECH TRAILERS. ANY REPRODUCTION IN PART OR AS A WHOLE WITHOUT THE WRITTEN PERMISSION OF INTECH TRAILERS IS PROHIBITED.


NAME DATE DRAWN 8/5/21 CHECKED ENG APPR.

ALL DIMENSIONS ARE IN INCHES AND ARE NOMINAL. DIMENSIONS ON ACTUAL TRAILER MAY VARY FROM WHAT IS SHOWN ON PRINT BASED ON ACTUAL FRAMING AND TRAILER STRUCTURE. UNLESS NOTED AS CRITICAL

inTech Trailers

TEMPLATE BGSA8.5x44TTA INTERIOR SIDES

DWG. NO. REV. BGSA8.5 TTA Trailer Assembly SHEET 2 OF 4 SCALE: 1:58



PROPRIETARY AND CONFIDENTIAL

THE INFORMATION CONTAINED IN THIS DRAWING IS THE SOLE PROPERTY OF INTECH TRAILERS. ANY REPRODUCTION IN PART OR AS A WHOLE WITHOUT THE WRITTEN PERMISSION OF INTECH TRAILERS IS PROHIBITED.

NAME DATE DRAWN NjM 8/5/21 CHECKED ENG APPR.

ALL DIMENSIONS ARE IN INCHES AND ARE NOMINAL. DIMENSIONS ON ACTUAL TRAILER MAY VARY FROM WHAIT IS SHOWN ON PRINT BASED ON ACTUAL FRAMING AND TRAILER STRUCTURE. UNLESS NOTED AS CRITICAL

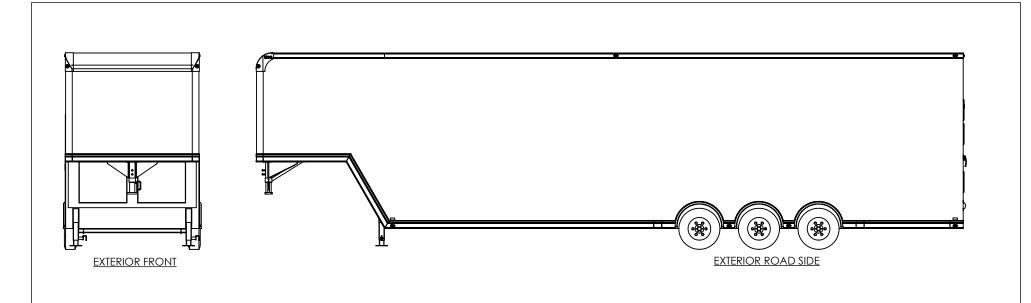
TEMPLATE

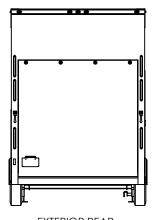
BGSA8.5x44TTA INTERIOR FRONT

 DWG. NO.
 REV.

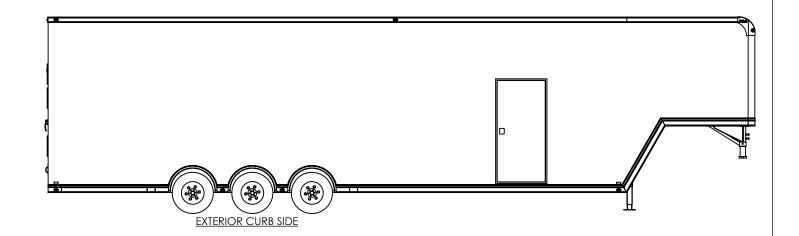
 BG\$A8.5 TTA Trailer Assembly
 A

 SCALE: 1:25
 SHEET 3 OF 4









PROPRIETARY AND CONFIDENTIAL

THE INFORMATION CONTAINED IN THIS DRAWING IS THE SOLE PROPERTY OF INTECH TRAILERS. ANY REPRODUCTION IN PART OR AS A WHOLE WITHOUT THE WRITTEN PERMISSION OF INTECH TRAILERS IS PROHIBITED.

		NAME	DATE	
	DRAWN	NjM	8/5/21	r
	CHECKED			
	ENG APPR.			

ALL DIMENSIONS ARE IN INCHES AND ARE NOMINAL. DIMENSIONS ON ACTUAL TRAILER MAY VARY FROM WHAT IS SHOWN ON PRINT BASED ON ACTUAL FRAMING AND TRAILER STRUCTURE. UNLESS NOTED AS CRITICAL

TEMPLATE BGSA8.5x44TTA EXTERIOR

DWG. NO.		REV.		
BG\$A8.5 TTA Trailer Assembly		Α		
SCALE: 1:72	SHEET 4 OF 4			